

## Adding and Editing Surgical Site Infection (SSI) Events and Procedures in the NHSN Application

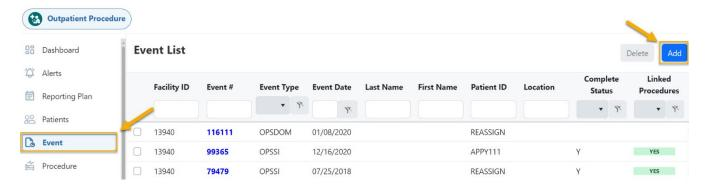
### **Outpatient Procedure Component**

Note: These instructions assume your facility is enrolled with NHSN.

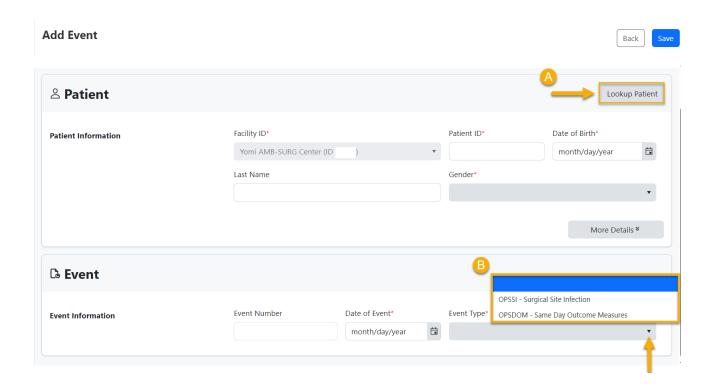
Background: The Outpatient Procedure Component (OPC) is designed for use by Ambulatory Surgery Centers (ASCs). Surveillance for operative procedure(s) may focus on high risk and/or high-volume procedures. In addition, ASCs should use sound risk assessment practices as well as considerations for mandated reporting requirements to determine which operative procedure(s) to monitor. ASCs may voluntarily enroll in OPC-SSI, but federal, state or organizational mandates supersedes voluntary enrollment and individual ASCs must verify and comply with mandated SSI reporting requirements.

#### Adding Surgical Site Infection (SSI) Events in the NHSN Application

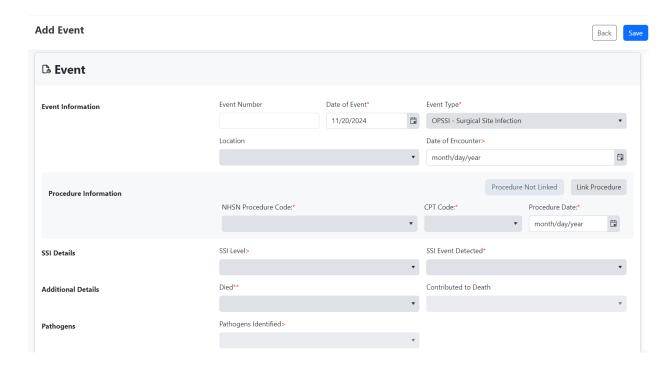
- 1. To add Surgical Site Infection (SSI) Events:
  - a. Click Event on the left-hand side of the Outpatient Procedure Component (OPC) Home Page
  - b. Select Add in the upper right-hand corner



- 2. You will now be directed to the **Add Event** page.
  - a. Select Lookup Patient to locate the patient or manually enter patient information
  - Select SSI Events, then select the OPSSI-Surgical Site Infection option from the Event Type drop-down list



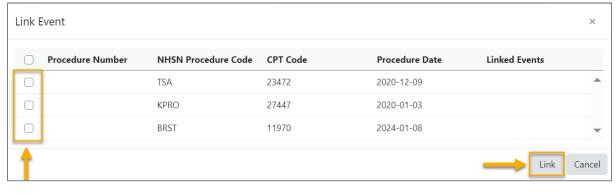
3. Additional event-specific fields will populate. At <u>minimum</u>, complete the fields marked with a red asterisk \*



To link an SSI Event with a Procedure, select the **Link Procedure** button. Note: Procedure denominator data must be entered in the NHSN application prior to following the below steps:

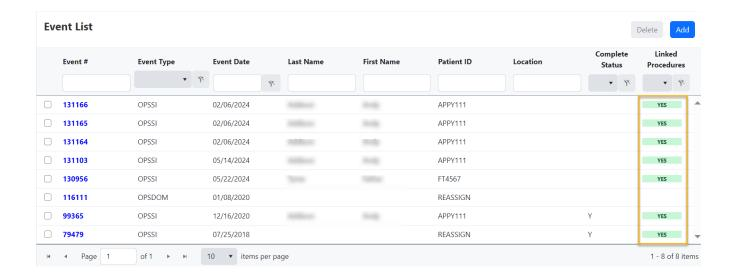


- a. Check the box to the left of the desired Procedure
- b. Select the Link Procedure button
- c. If a procedure was successfully linked, the **Procedure Linked** button will be green
- d. Click in upper right corner and the green **Successfully saved Event** message will appear



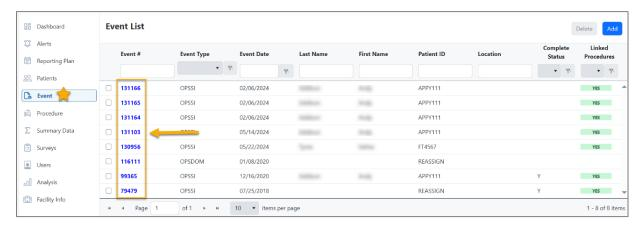


e. To view all linked procedures, click on the **Event** tab on the left-hand navigation bar and **YES** will be highlighted in green on the right side under **Linked Procedures**Note: Linked procedures can be sorted by clicking in the Link Procedures box

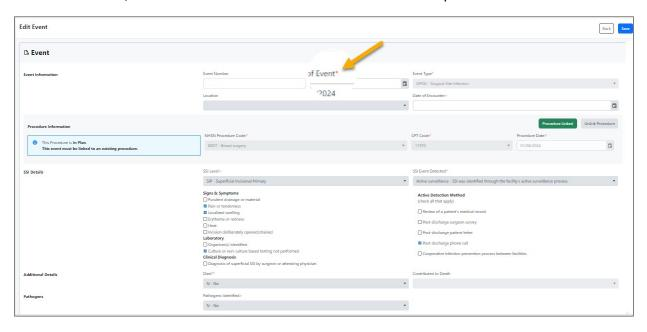


#### **Editing Surgical Site Infection (SSI) Events in the NHSN Application**

- 1. To edit Surgical Site Infection (SSI) Events click **Event** on the left-hand side of the Outpatient Procedure Component (OPC) Home Page. In this view, events can be viewed at a higher level
  - a. Click the Event # hyperlink. You will be redirected to the Edit Event page




2. On the **Edit Event** page, you can modify Patient and Event Information fields. Reminder that at a **minimum**, fields marked with a red asterisk \* must be completed



3. To delete an event, click the checkbox to the left of the event, then select the **Delete** button



- 4. Once the event edits are finalized, select the redirected to the **View Event** page
- 5. If the event was edited and saved successfully a green banner will appear at the top of the **View Event** page

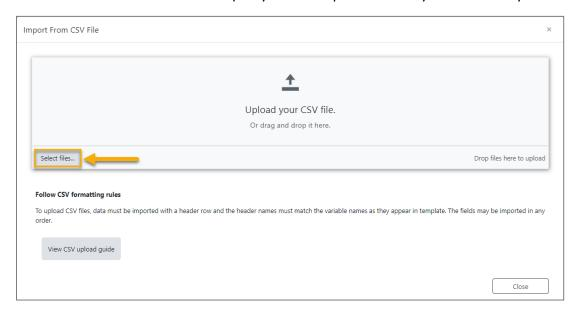


# Adding Surgical Site Infection (SSI) Procedures in the NHSN Application via .CSV Upload

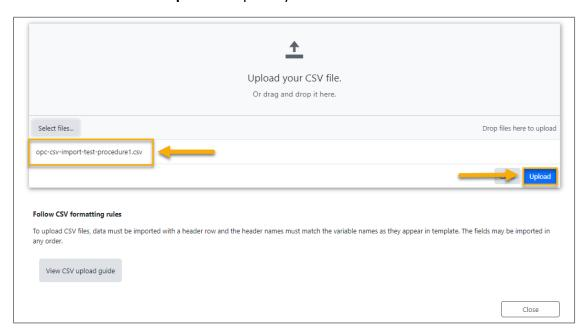
- 1. Surgical Site Infection (SSI) Procedures can also be added via .CSV upload:
  - a. Click **Procedure** on the left-hand side navigation bar and click **Import**



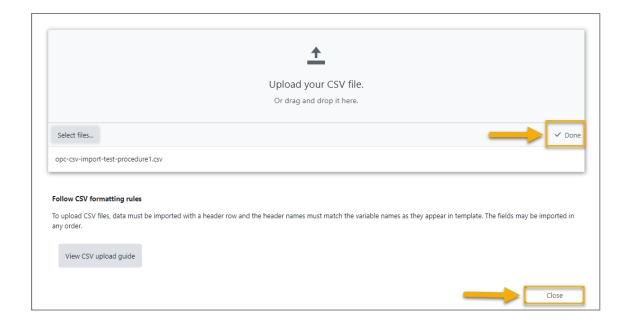
b. Click Select files... to open your file explorer where you will select your saved .CSV file



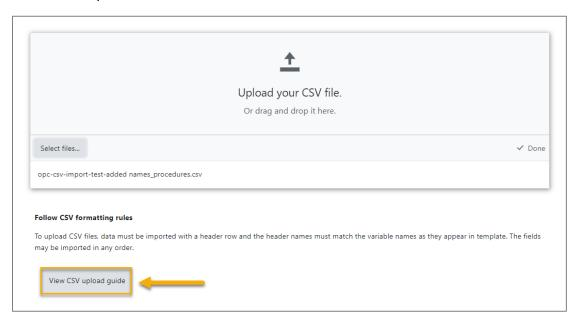
- c. Once you have selected your .CSV file, it will appear in the window
  - i. Click **Upload** to upload your file



d. **Done** will appear on the right side when your file has been uploaded and then click **Close** to go back to the **Procedure** page



- 2. You will be directed back to the **Procedures** page where you will see your uploaded procedure
- 3. By default, records in the import file will be accepted under the following conditions:
  - a. Procedure date occurs in a month for which a Monthly Reporting Plan exists, and
  - b. The Monthly Reporting Plan specifies the procedure code in the import file record.
- 4. For assistance with .CSV file formatting, NHSN procedure codes, and recommendations for importing procedure data select the view CSV upload guide icon on the Import from CSV File page, a NHSN Resource Guide Importing Procedure Data for Outpatient Procedure Component using a Comma-Separated Value (.csv) File will open.



#### **Additional Resources**

If you have any questions, please use NHSN-ServiceNow to submit questions to the NHSN Help Desk. If you do not have a SAMS login or are unable to access ServiceNow, you can still email the NHSN Help Desk at nhsn@cdc.gov with 'OPC Adding/Editing SSI Events and Procedures Assistance' in the subject line.